

Factsheet – Share Class I, August 2023

# **Tungsten PARITON UI**

# **Monthly Comment**

ALL ABOUT YIELDS – In the first half of August markets got stressed by higher rates. The BOJ shocked investors with surprisingly changing the parameters of their so-called yield curve control. The higher rates in Japan rise the higher chances, that money gets repatriated by Japanese investors. This fear alone led to selling of US and European Bonds. Additional debt concerns brought up by Fitch's rating cut of US Bonds were no help either. US long term yields hit levels not seen since 2007 even though short term it looks like the FED is almost done with hiking rates. Since bonds and equities are still highly correlated equities fell in US and Europe as well as in Asia. Later the month a mixture of Nvidia- "FOMO" and a "bad news is good news"-cocktail led to a market recovery but not enough to reverse global diversified portfolios back into positive territory. Best contributor in August was the short vola trade, as the VIX fell almost back to June lows.



# Fund details

Subscription / redemption price	100.03
Fund domicile / currency	DE / EUR
ISIN / WKN	DE000A1W8945 / A1W894
Bloomberg	UITUNGI
Total assets	EUR 34 mn.
Dividend policy	distributing
Management fee	0.70%
Administrator fee	0.21%
Performance fee	15%, HWM, Euribor (1m)

# Historical statistics<sup>1)</sup>

Accumulated return	9.00%
Return p.a.	0.89%
Volatility	7.13%
Sharpe Ratio <sup>2)</sup>	0.12
Best month	6.72%
Worst month	-8.53%
Monthly average return	0.10%
% positive months	60%
Average gain	1.30%
Average loss	-1.69%
Max. drawdown (monthly)	-21.25%
Current drawdown (monthly)	-14.81%

## Monthly performance in % (net of fees)<sup>1)</sup>

	Jan	Feb	Mar	Apr	May	Jun	Jul	Aug	Sep	Oct	Nov	Dec	YTD
2023	6.27%	-1.21%	1.86%	-0.47%	-0.93%	1.13%	1.99%	-0.54%					8.18%
2022	-3.24%	-3.11%	-0.89%	-4.22%	0.45%	-6.34%	6.72%	-4.00%	-7.28%	1.19%	5.05%	-6.75%	-21.15%
2021	-0.37%	-0.99%	1.77%	0.71%	1.02%	0.56%	1.01%	0.56%	-1.88%	0.81%	-0.79%	1.78%	4.22%
2020	0.78%	-2.07%	-8.53%	3.24%	0.56%	0.41%	0.53%	0.31%	-0.18%	-1.34%	3.90%	0.72%	-2.20%
2019	4.26%	0.49%	1.61%	0.16%	-0.39%	1.90%	0.57%	0.28%	0.47%	-0.62%	0.16%	-0.26%	8.88%
2018	-0.79%	-0.39%	0.17%	0.94%	-0.02%	0.34%	0.36%	-0.58%	-0.09%	-2.35%	1.01%	-3.18%	-4.57%
2017	0.04%	1.37%	0.21%	0.55%	0.62%	-0.83%	0.78%	1.15%	0.13%	0.97%	-0.31%	0.11%	4.86%
2016	0.73%	-0.31%	0.94%	-0.05%	0.66%	1.52%	1.29%	-0.12%	-0.16%	-1.09%	-1.06%	1.49%	3.85%
2015	1.86%	0.83%	0.81%	-0.67%	-0.58%	-2.52%	1.84%	-3.95%	-0.97%	3.05%	0.38%	-1.43%	-1.55%
2014	0.97%	1.31%	0.44%	1.11%	2.60%	0.70%	0.08%	2.48%	-0.65%	1.70%	1.88%	-0.81%	12.40%
2013												-0.06%	-0.06%

1) The inception date of the institutional share class is 02 June 2014. The performance from 18 December 2013 until 02 June 2014 is the performance of the seeder share class adjusting the fee structure to reflect the differing costs of the institutional share class versus the seeder share class. The performance since 02 June 2014 is the live performance of the institutional share class. 2) Risk-free rate: Euribor (3m).

#### Contact details

Fund management: Tungsten Capital Management GmbH, Hochstraße 35, 60313 Frankfurt, www.tungsten-funds.com Sales: Tel.: +49 69 710 426 777, info@tungsten-funds.com

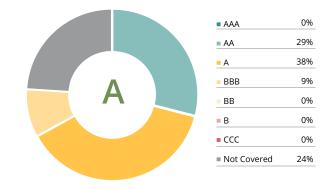


### Fund description

The Tungsten PARITON UI strategy aims to achieve a stable absolute return by combining several different asset classes in a multi asset portfolio.

The Tungsten PARITON UI fund considers only those assets that deliver an attractive risk/return ratio. To avoid a one-sided allocation, weights to these assets are assigned using a special risk balancing method. The employment of such risk balancing promises high risk-adjusted returns (Sharpe ratios) as the aggregate portfolio risk is managed very effectively. Due to the low risk nature of certain asset classes the fund may employ leverage in order to achieve a relatively constant level of volatility. The expected return of the strategy is 3%-6% p.a. above Euribor (1m).

#### **MSCI ESG Rating and Distribution**



#### Product classification according to SFDR: Article 8

0.26

0.21

· Consideration of ESG & sustainability criteria in the investment strategy

Equities

0 72

0.64 Hedge funds Gold

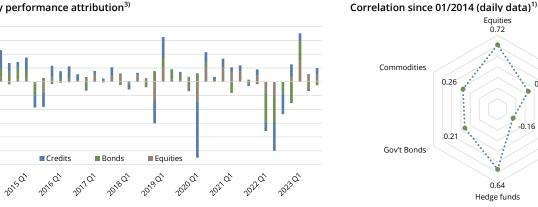
Dollar Index

0.17

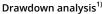
-0.16

Scope of the taxonomy regulation

• Exclusion criteria are applied



# Quarterly performance attribution<sup>3)</sup>



8%

6% 4% 2%

0%

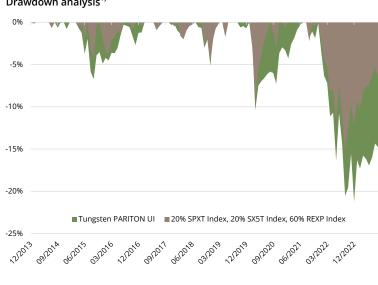
-2% -4% -6%

-8%

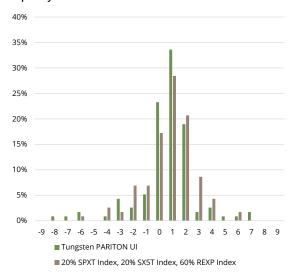
-10%

-12%

201401



## Frequency distribution of MoM returns<sup>1)</sup>



Important information - please read carefully Important information - please read carefully: This document is an advertisement. It is not a financial analysis in accordance with 5 34b WpHG, investment advice or solicitation to purchase of financial instruments This document does not replace any legal, tax or financial advice. The statements: made, have not been audited by an outside party, especially an independent accounting firm. You should make an investment decision in each case based on the sales documents (comprehensive or simplified prospectus, current annual and semi-annual report, if necessary), where detailed information on the opportunities and risks of this fund are given. The sales documents can be obtained free of charge from the KVG (Universal Investment GmbH) through www.universal-investment.de and the Tungsten Capital Management GmbH. This document is strictly confidential and may not be reproduced nor redistributed in whole or in part. Past performance is not a reliable indicator of future performance. Future performances are not predictable. Tungsten Capital Management does not assume any liability for the correctness of the data specified herein. Subject to change. Sources: Bioomberg, own calculations. 3) The results presented are indications and are intended to convey an approximation of the monthly results of the asset classes. They do not include any fees / expenses, their sum does not correspond to the fund's monthly performance.

#### Tungsten PARITON UI | Factsheet – Share Class I | 08/2023 | Page 2/2